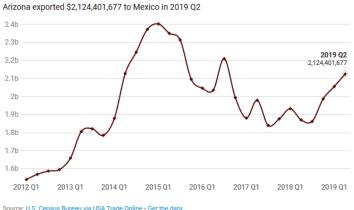
## ARIZONA-MEXICO ECONOMIC INDICATORS Data Update

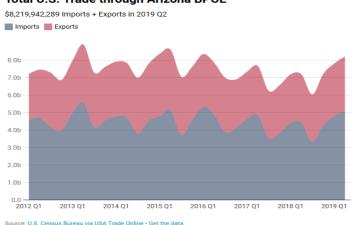
Data available as of SEPTEMBER 2019

#### Arizona Exports to Mexico



AZ EXPORTS TO MEXICO **\$2.1 billion** in 2019 Q2, up 13.6% from 2018 O2

While still below peak levels reached in 2015-2016, Arizona exports to Mexico have continued Y/Y gains throughout 2019.



#### Total U.S. Trade through Arizona BPOE

**Total U.S. trade TO/FROM MEXICO VIA AZ BPOE** \$8.2 billion total goods crossing the border in 2019 Q2 up 14.2% from 2018 O2

Commodities flowing via Arizona BPOE are approaching 2013 highs, reversing a downward trend since 2014.

#### Fresh Produce Imports via Arizona BPOE

\$1,461,655,586 in fresh produce imports in 2019 Q2



### **FRESH PRODUCE** VIA AZ BPOE \$1.5 billion total produce imports in 2019 Q2 up 23.6% from 2018 Q2

Source: U.S. Census Bureau via USA Trade Online - Get the data

U.S. fresh produce imports from Mexico via Arizona BPOE experience seasonal fluctuations that appear volatile. Annual fresh produce trade volume remains relatively consistent, while reaching an all-time high in June 2019.

Source: U.S. Census Bureau via USA Trade Online + Get the data

SEPTEMBER 2019 Data Update

#### Persons Crossing Arizona Border (Northbound)

5,566,043 total people crossings in 2019 Q2
Vehicle Passengers Pedestrians

2019 Q2	
2019 Q1	
2018 Q4	
2018 Q3	
2018 Q2	
2018 Q1	
2017 Q4	
2017 Q3	
2017 Q2	
2017 Q1	
2016 Q4	
2016 Q3	
2016 Q2	
2016 Q1	

# **5.6 million** Persons **crossing** AZ **BORDER** NORTHBOUND

in 2019 Q2 down **11.7**% from 2018 Q2

Source: Bureau of Transportation Statistics • Get the data

Recent declines in persons crossing the Arizona-Mexico border reversed the long upward trend since 2012.

#### Vehicles Crossing Arizona Border (Northbound)

2,228,678 total vehicle crossings in 2019 Q2

📕 Vehicle Traffic (Personal Vehicles + Buses) 📕 Truck Traffic

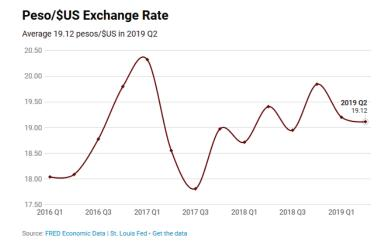


# **2.2 million** VEHICLES **CROSSING** AZ **BORDER** NORTHBOUND

in 2019 Q2 down **10.4**% from 2018 Q2

Source: Bureau of Transportation Statistics • Get the data

Vehicle border crossings are down since the last half of 2018, ending a steady increase since 2012.



# **19.12** pesos/\$US EXCHANGE RATE

average in 2019 Q2 which translates into a **1.4% increase** in the peso's value from 2018 Q2

The peso appears to have improved its value since the beginning of the Obrador Administration in December 2018.

ARIZONA-MEXICO ARIZONA

S S I O N COMMERCE AUTHORITY

